Bar stock thermowell with thread connection

Model : A600 series

Spec. sheet no. AD06-01

CRN

Service intended

Temperature sensors or indicating type temperature gauges are not directly inserted into the process pipe, unless these are used to measure the outside temperature of process pipe, instead, these are used with thermowells. By using thermowells, sensors and gauges will not interfere with the process line operation, and the users are able to perform the maintenance procedure of the process line more easily. A600 series are seamless round bar type thermowell, and does not contain any welded area by processing the internal area of the round bar. It is designed to be installed onto the process line by using screw created on the thermowell, and normally used in the process line where the pressure and the current exist.



* Note. Depending on the material and U-length, the appearance of the connector may change.

Standard features

Selection of thermowell

Material

In general, the thermowell material chosen for the installation is governed mainly by the corrosion condition the themowell will face. Recommended material for various services are given in the corrosion table. Occasionally, the material consideration is one of strength rather than corrosion. For example, a stainless steel thermowell may be required for a high pressure water service where otherwise a brass thermowell would be satisfactory from a corrosion standpoint.

Insertion

The distance from the end of the well to the underside of the thread or other connection means (Designated as "U") is the insertion length.

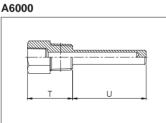
A6010

Bore size

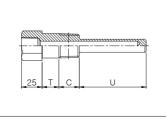
Almost any installation uses several type of temperature measuring instruments.

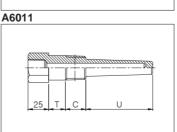
The selection of a standard bore diameter can produce extreme flexibility within the plant.

Structure

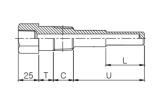


A6001





A6021



Main order

1. Base model

A6000	Straight bar stock
A6001	Straight bar stock with extension
A6010	Tapered bar stock
A6011	Tapered bar stock with extension
A6020	Stepped bar stock
A6021	Stepped bar stock with extension

2. Material of well

AX	S25C	JX	Inconel 600
BX	304SS	KX	Hastelloy-C
СХ	316SS	LX	Monel
DX	304L SS	MX	Titanium
EX	316L SS	ОХ	A182F316
FX	310SS	ТХ	Incoloy-800
GX	321SS	WX	A105
НΧ	446SS	YX	A182F11
IX	A182F304	ZX	Others

3. Internal connection

0	1⁄2" NPT	3	3⁄4" NPT
1	1⁄2" PT	4	¾" PF
2	½" PF	5	¾" PT

4. Tip outer diameter / Bore size (mm)					
A0	14 / 7	C2	17 / 10		
A1	14/9	C3	17 / 12		
B0	16 / 7	D0	19/7		
B1	16 / 9	D1	19/9		
B2	16 / 10	D2	19/10		
C0	17 / 7	D3	19/12		
C1	17 / 9	D4	21 / 10		

5. Process connection size

- A ½"
- **B** ³⁄₄"
- **C** 1"
- **D** 1¼"
- **E** 1½"

6.Process connection type

- AA NPT
- AB PT
- PF PF

Ordering information

7. Insertion length ("U") length (mm)

0	80	8	450
1	100	Α	500
2	150	В	600
3	200	С	700
4	250	D	800
5	300	Е	900
6	350	F	1,000
7	400	Z	Other

Note : Please choose a code of next higher length if applicable length is not. Actual length shall be specified.

8. "T" length (mm)

- **0** 45
- 1 50 below
- **2** 50 above

Note : Actual length shall be specified.

9. Option

- 0 None
- 1 Plug and chain (304SS)
- 2 Plug and chain (316SS)

1	2	3	4	5	6	7	8	9	
A6000	AXXX	0	A0	Α	AA	0	1	1	Sample ordering code
	R								

